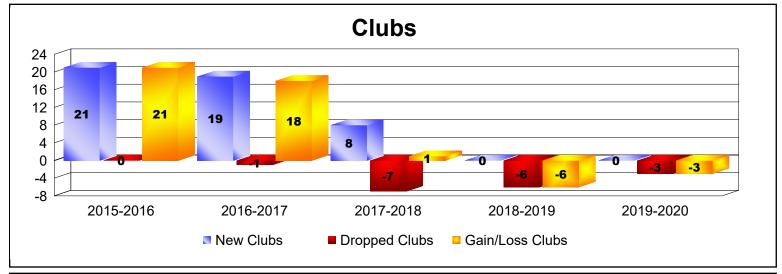
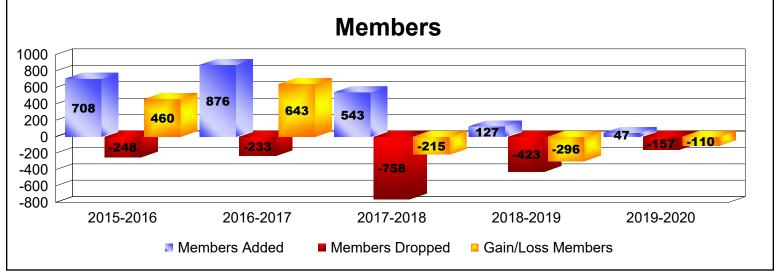
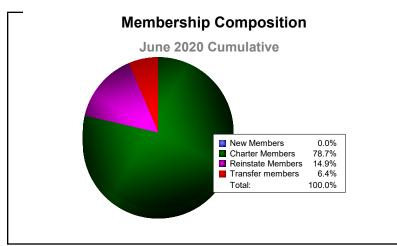
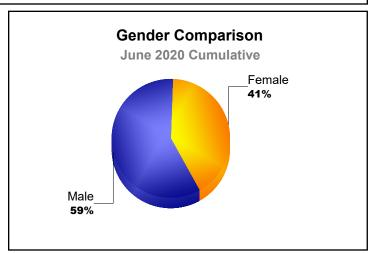
District 392 As of June 2020 Cumulative

Year	New Clubs	Dropped Clubs	Gain/ Loss Clubs	New Members	Charter Members	Reinstate Members	Transfer Members	Total Member Added	Total Members Dropped	Gain/ Loss Members
2015-2016	21	0	21	66	642	0	0	708	-248	460
2016-2017	19	-1	18	288	572	0	16	876	-233	643
2017-2018	8	-7	1	244	270	15	14	543	-758	-215
2018-2019	0	-6	-6	29	66	0	32	127	-423	-296
2019-2020	0	-3	-3	0	37	7	3	47	-157	-110
Average	10	-3	6	125	317	4	13	460	-364	96









MBR0065 Page 1 of 1 7/7/2020 3:46:30AM